

LIPS[®] P101 STAND-ALONE LINEAR POSITION SENSOR

Position feedback for industrial and scientific applications

- Non-contacting inductive technology to eliminate wear
- Travel set to customer's requirement
- Compact and self-contained
- High durability and reliability
- High accuracy and stability
- Sealing to IP65/IP67 as required

As a leading designer and manufacturer of linear, rotary, tilt and intrinsically safe position sensors, Positek[®] has the expertise to supply a sensor to suit a wide variety of applications.

Our P101 LIPS[®] (Linear Inductive Position Sensor) is an affordable, durable, high-accuracy position sensor designed for industrial and scientific feedback applications. The unit is highly compact and space-efficient, being responsive along almost its entire length.

The P101, like all Positek sensors, provides a linear output proportional to displacement. Each unit is supplied with the output calibrated to the travel required by the customer, from 50 to 600mm and with full EMC protection built in. The sensor is very robust, the body and push rod being made of stainless steel for long service life and environmental resistance. It is particularly good for OEMs seeking sensor suitable performance for arduous applications such as industrial machinery where cost is important.

Overall performance, repeatability and stability are outstanding over a wide temperature range. The sensor is easy to install with mounting options including M5 rod eye bearings and body clamps. The push rod can be supplied free or captive, with female M5 thread, an M5 rod eye, or dome end, Captive push rods can be sprung loaded, in either direction, on sensors up to 250mm of travel. The P101 also offers a wide range of mechanical and electrical options, environmental sealing is to IP65 or IP67, depending on selected cable or connector options.



SPECIFICATION

DIMENSIONS		
Body diameter	35 mm	
Body length (Axial version)	measurement length + 163 mm	
Body length (Radial version)	measurement length + 186 mm	
Push rod extension	measurement length + 9mm, OD 9.45mm	
For full mechanical details see drawing P101-11		
Independent linearity	< ± 0.25% up to 450mm @ 20°C	
	< ± 0.5% over 450mm @ 20°C	
Temperature coefficients	< ± 0.01%/°C Gain &	
	< ± 0.01%FS/°C Offset	
Typical overall accuracy	< ± 0.75%/ FSO	
Frequency response	> 10 KHz (-3dB)	
	> 300 Hz (-3dB) 2 wire 4 to 20 mA	
Resolution	Infinite	
Noise	< 0.02% FSO	
Environmental Temperature Limits		
Operating	-40 to +125°C standard	
	-20 to +85°C buffered	
Storage	-40 to +125°C	
Sealing	IP65/IP67 depending on connector /	
	cable option	
EMC Performance	EN 61000-6-2, EN 61000-6-3	
Vibration	IEC 68-2-6: 10g	
Shock	IEC 68-2-29: 40 g	
MTBF	350,000 hrs 40°C Gf	
Drawing List		
P101-11	Sensor Outline	
Drawings, in AutoCAD [®] dwg or dxf format, available on request.		

Do you need a position sensor made to order to suit a particular installation requirement or specification? We'll be happy to modify any of our designs to suit your needs - please contact us with your requirements.





LIPS[®] P101 STAND-ALONE LINEAR POSITION SENSOR

Position feedback for industrial and scientific applications

How Positek's PIPS[®] technology eliminates wear for longer life

Positek's **PIPS**[®] technology (Positek Inductive Position Sensor) is a major advance in displacement sensor design. PIPS[®]-based displacement transducers have the simplicity of a potentiometer with the life of an LVDT/RVDT.

PIPS[®] technology combines the best in fundamental inductive principles with advanced micro-electronic integrated circuit technology. A PIPS[®] sensor, based on simple inductive coils using Positek's ASIC control technology, directly measures absolute position giving a DC analogue output signal. Because there is no contact between moving electrical components, reliability is high and wear is eliminated for an exceptionally long life.

PIPS[®] overcomes the drawbacks of LVDT technology – bulky coils, poor length-to-stroke ratio and the need for special magnetic materials. It requires no separate signal conditioning.

Our LIPS[®] range are linear sensors, while RIPS[®] are rotary units and TIPS[®] are for detecting tilt position. Ask us for a full technical explanation of PIPS[®] technology.

We also offer a range of ATEX-qualified intrinsicallysafe sensors.

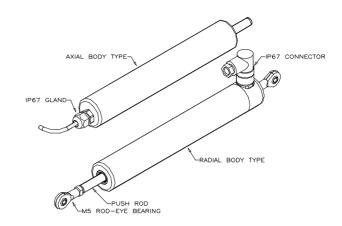


TABLE OF OPTIONS

MEASUREMENT RANGE: Factory-set to any length from 50 to 600 mm in increments of 1mm.

ELECTRICAL INTERFACE OPTIONS

OUTPUT SIGNAL Standard:	SUPPLY INPUT	OUTPUT LOAD
0.5-4.5V dc ratiometric Buffered:	+5V dc nom. \pm 0.5V.	2kΩ min.
0.5-4.5V dc	+24V dc nom. + 9-28V.	2kΩ min.
±5V dc	+15V dc nom. + 9-28V.	2kΩ min.
10.5-9.5V dc	+24V dc nom. + 13-28V.	$5k\Omega$ min.
±10V dc	±15 V dc nom. ± 13.5-28V.	$5k\Omega$ min.
Supply Current	10mA typical, 20mA maximum.	
4-20mA (2 wire)	+24 V dc nom. + 18-28V.	300Ω @ 24V.
(3 wire sink)	+24 V dc nom. + 13-28V.	950Ω @ 24V.
(3 wire source)	+24 V dc nom. + 13-28V.	300Ω max.

Option for output signal 'zero' and 'span' adjustment available.

CONNECTOR/CABLE OPTIONS

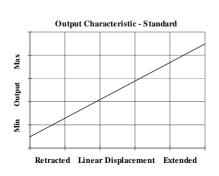
Connector - Hirschmann GD seriesAxial, IP65Connector - Hirschmann ELWIKA 4102Radial, IP67Cable with M12 gland or short glandAxial, IP67Cable with PG9 glandRadial, IP67

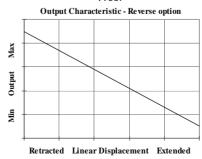
Cable length >50cm – please specify length in cm

MOUNTING OPTIONS

M5 rod eye bearing (radial versions), Body Tube Clamp/s (axial or radial versions).

PUSH ROD OPTIONS – standard retained with M5x0.8 female thread, M5 rod eye bearing, Dome end, Sprung loaded (retraction or extension) or Free.







For further information please contact: www.positek.com sales@positek.com Tel: +44(0)1242 820027 fax: +44(0)1242 820615 Positek Ltd, Andoversford Industrial Estate, Cheltenham GL54 4LB. U.K.